

Reference No.: 2025-IG-019

MAY 2025 INFLATION RATE OVINCE OF PALAWAN

FOR ALL INCOME HOUSEHOLDS (2018=100)

BAGONG PILIPINAS

Date of Release: 10 June 2025

INFLATION RATE

In Percent May '25 April '25 May '24

PURCHASING POWER OF PESO

YEAR-TO-DATE **INFLATION**

MAIN SOURCES OF ACCELERATION

1.6% Inflation Rate 93.0% Share to Trend

Food and Non-Alcoholic Beverages

.8% 2.1%

Inflation Rate Share to Trend

Transport



1.3%

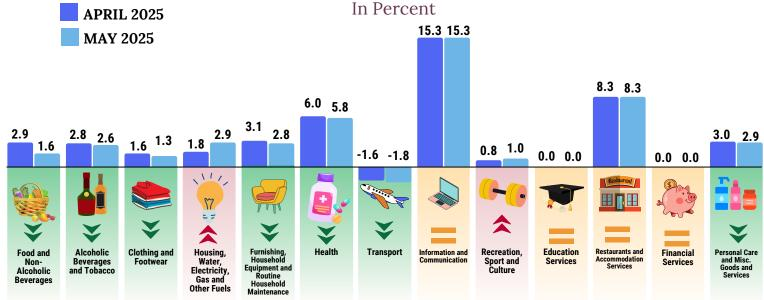
Inflation Rate

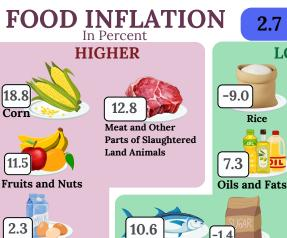
1.9%

Share to Trend

Clothing and Footwear

INFLATION RATES BY MAJOR COMMODITY GROUPS





Fish and

Other Seafood



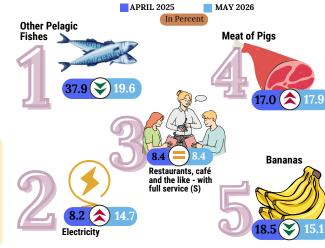


CONSTANT





TOP 5 CONTRIBUTORS TO THE OVERALL INFLATION OF PALAWAN



Milk, Other

Dairy Products and Eggs

Sugar, Confectionery and Desserts