JUNE 2025 INFLATION RATE

CITY OF PUERTO PRINCES! FOR ALL INCOME HOUSEHOLDS (2018=100)

BAGONG PILIPINAS

Date of Release: 10 July 2025

INFLATION RATE

In Percent June '25 May '25 June '24

PURCHASING POWER OF PESO

Reference No.: 2025-IG-024

YEAR-TO-DATE INFLATION

MAIN SOURCES OF DECELERATION

Inflation Rate

Share to Trend

Housing, Water, Electricity, Gas and Other Fuels

Inflation Rate

Share to Trend

Restaurants and Accommodation Services



3.4%

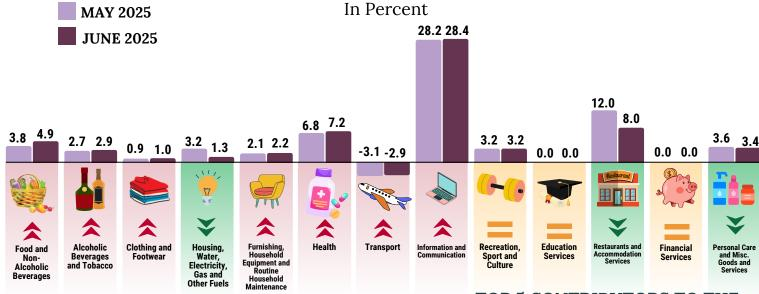
Inflation Rate

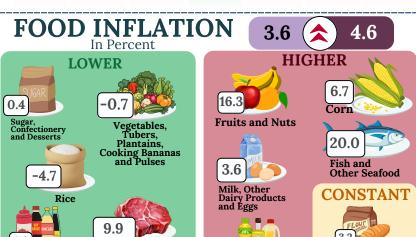
1.0%

Share to Trend

Personal Care, and Miscellaneous Goods and Services

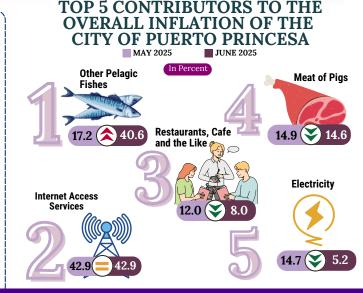
INFLATION RATES BY MAJOR COMMODITY GROUPS





5.2

Oils and Fats









Meat and Other

Parts of Slaughtered Land Animals