REAL PROPERTY AND A STATE

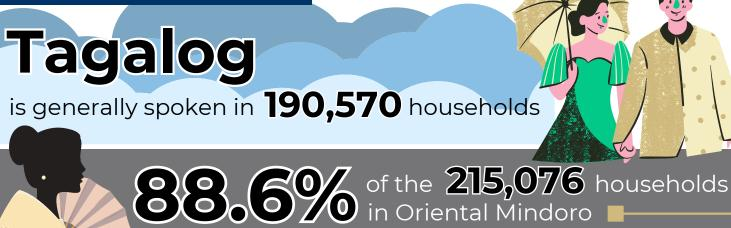
LANGUAGES/DIALECTS SPOKEN IN ORIENTAL MINDORO

(2020 Census of Population and Housing)

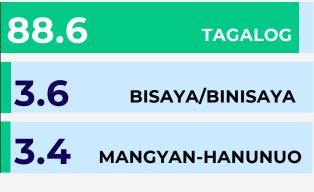


Release Date: 16 January 2025 Reference No. 2025-IG-025

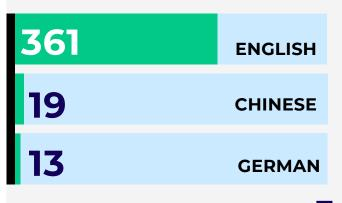
Based on the 2020 CPH,



TOP 3 LANGUAGES/DIALECTS SPOKEN AT HOME (in Percent)



TOP 3 FOREIGN LANGUAGES SPOKEN AT HOME (in number of households)



NOTE: **Language/dialect** generally spoken at home refers to the language or dialect generally used or spoken by the members of the household most of the time at home. It provides a measure of the linguistic homogeneity or difference in the population.

TOP 3 MOST HOMOGENOUS MUNICIPALITIES IN TERMS OF LANGUAGE SPOKEN: TAGALOG



is the most homogenous municipality in terms of language spoken by its households

99.7%

of its **8,965** households generally spoke Tagalog at home

2 Calapan City

99.3%

of its **35,145** households generally spoke Tagalog • at home

3 Pinamalayan



of its **21,321** households generally spoke Tagalog at home





Like us on Facebook PSA Oriental Mindoro

